## IRB Monthly Dashboard: 9/1/2023 - 9/30/2023

Average Monthly Turnaround Time for Submissions Requiring Approval (Calendar Days)										
	Initial Review			Continuing Review*			Modifications			
	TAT	Last Month	YTD	TAT	Last Month	YTD	TAT	Last Month	YTD	
Full Board (Mean)	54	49	59	38	36	38	43	52	45	
Full Board (Median)	54	45	55	36	36	36	39	50	42	
Expedited (Mean)	53	55	46	27	27	22	17	14	14	
Expedited (Median)	42	52	40	22	22	19	11	7	7	

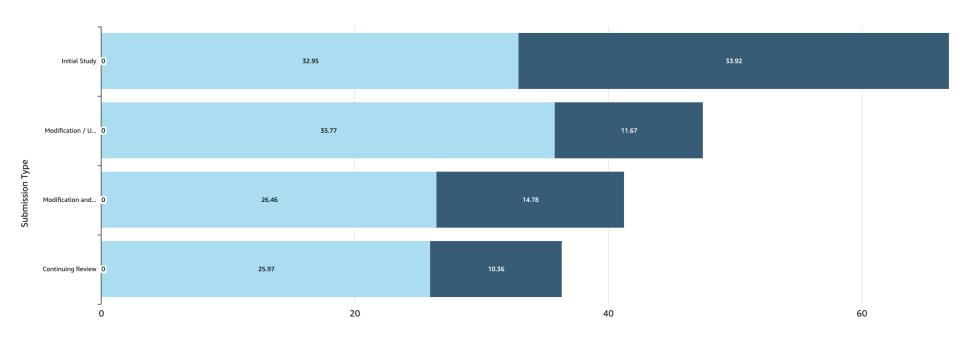
			Tot	al #Submis	sions in M	onth by Su	bmission T	уре			
In	itial	Continuing	Review*	Modif	cations	R	NI		Total (Inc	luding RNIs):	
This Month	Last Month	This Month (2022)	YTD								
113	118	161	197	578	433	60	69	912	817	658	6985

INITIAL (R2R) EXTERNAL IRB METRICS							
# Sub	missions	Average TAT from Submission to Reliance Confirmed (Calendar Days)					
This Month	Last Month	This Month (Mean/Median)	Last Month (Mean/Median)	YTD (Mean/Median)			

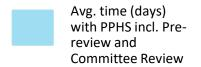
Green # = TAT decreased >2 days from last month
Red # = TAT increased >2 or more days from last month
Black # = TAT unchanged or less than 2 days changed from last
month

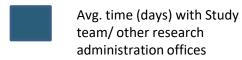
\*"Modification and Continuing Review" combination submissions are counted towards the Continuing Review Turnaround Time and #Submissions

# 9/1/2023 – 9/30/2023 Full Board: Average Time Spent With PPHS vs. Outside PPHS

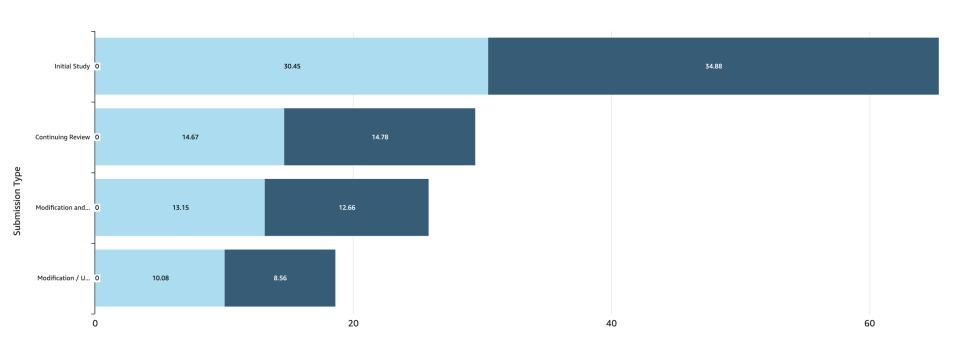


Days From Submission Date to Final Determination Letter Sent Date





# 9/1/2023 – 9/30/2023 Expedited: Average Time Spent With PPHS vs. Outside PPHS



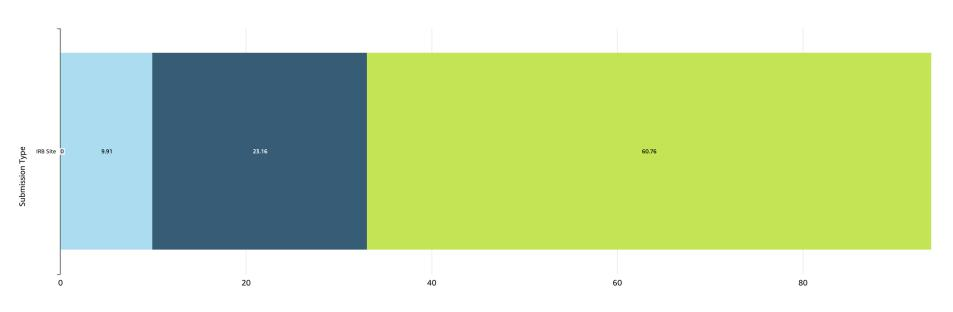
Days From Submission Date to Final Determination Letter Sent Date



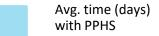
9/1/2023 - 9/30/2023

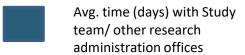
R2R: Average Time Spent With PPHS

vs. Outside PPHS vs. External IRB



Days From Submission Date to Final Determination Letter Sent Date

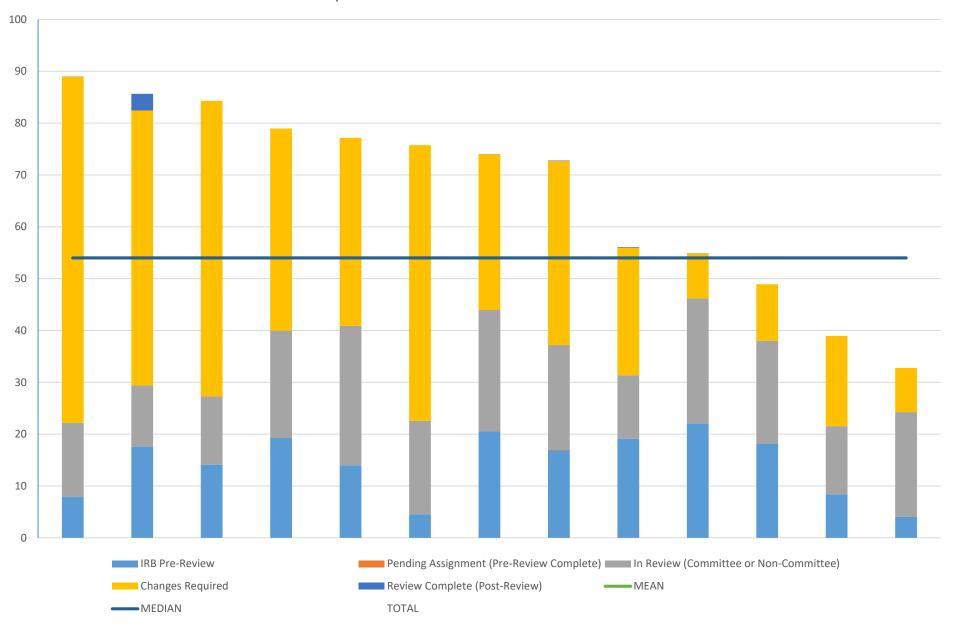




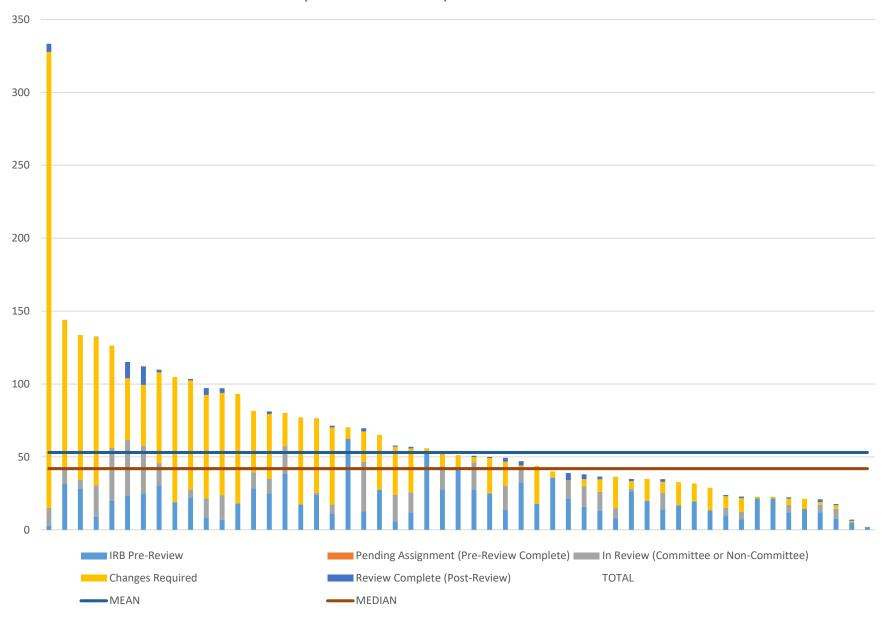


Avg. time (days) with External IRB

### September 2023 - Full Board Initial Review



### September 2023 - Expedited Initial Review



### September 2023 - R2R Initial Review

